UNDERSTANDING FAST DATA

Casey Fahey, Literacy Coach Jeanne Zimet, Math Coach


Thunderbirds will SOAR!



Safe Organized Accountable Respectful

AGENDA

FAST Facts Your Student's Data Deciphering the Data Resources



FAST FACTS

- English Language Arts and Math
- 3x school year
 - Progress Monitoring 1 (PM1) Baseline, August
 - PM2 Midpoint, December (looking for growth)
 - PM3 End of Year Assessment, Spring
- Each PM assessment covers the full grade-level of content
- PM1 and PM2 are formative assessments that will inform instructional decisions
- PM3 will provide a summative score that will accurately measure student mastery of the B.E.S.T. Standards at the end of the school year

YOUR STUDENT'S DATA



- How to access your students reports
- Log into students FOCUS with r2.d2 and password
- From desktop or Clever
- Select "Reports" tab

RQ1

- - -

RQ2

RQ3

RQ4

Username		
		/
Password		
		Log I
		LOGI


PINELLAS COUNTY SCHOOLS Portal @ Help


Clever

- Portal
 School Information
 My Information
 Preferences
 Class Schedule
 Class Requests
 Grades
 Test History
- Zest History Report
- Standard Grades
- Absences

trict &	School Ar	nnounceme	nts	
ews	Events			
Aler	ts			
You are	not set to rece	ive email notific	ations.	
Pinel	las Park Midd	le School		

10/18 - 12/22





YOUR STUDENT'S DATA

From this tab, you can choose either the

- FAST ELA Reading or FAST Mathematics (based on your child's math course)
- Click on the green arrow to download your report

Grades	News Pl	anner Reports	
09/02	2022-2023 F	AST Grade 8 ELA Read	ling
. 09/02	2022-2023 F	AST Grade 8 Mathema	itics

Algebra Honors and Geometry Honors students do not take the PM1 or PM2

AREAS OF GROWTH

The fist page of the report will show your student's achievement level and scale score.

Since this is a **PROGRESS** monitoring assessment which includes content from the entire year's curriculum - even benchmarks that have not yet been taught.

The idea is to see growth as the year progresses.

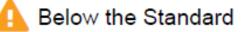
Student ID Student DOB: Enrolled Grade: 8 Date Taken: 8/30/2022			FAST Grade 8 Mathematics 2022-2023 PINELLAS PINELLAS PARK MIDDLE SCHOO
Scale Score: 297		Achievement Level: Level 1 Percentile R	ank: n/a
How Did Your Stude	ent Do o	n the Test?	
Г	393	Level 5 Mastery: Students who score in Level 5 demonstrate maste B.E.S.T. Standards for their grade. They are highly likely to excel in grade.	
	353	Level 4 Proficient: Students who score in Level 4 demonstrate profit the B.E.S.T. Standards for their grade. They are likely to excel in the grade.	ciency in student achievement expectations in fall of 2023.
	Meets State Stanc	Level 3 On-Grade-Level: Students who score in Level 3 demonstrat grade-level mastery of the B.E.S.T. Standards for their grade. They additional support to excel in the next grade.	Please visit the FAST Portal at www.fifast.org to
Г	337 Prepuesto estato o estato	Level 2 Below Satisfactory: Students who score in Level 2 demonst below satisfactory level of mastery of the B.E.S.T. Standards for the To be prepared for the next grade, they are likely to need substantia	ir grade. this report and what it means for your student.
Score 297	Joes Not Meet	Level 1 Inadequate: Students who score in Level 1 demonstrate an inadequate level of mastery of the B.E.S.T. Standards for their grade prepared for the next grade, they are highly likely to need substantia	

273

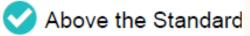
Individual Student Report

CATEGORIES AND ACHIEVEMENT LEVELS

The assessment is broken into categories to help to see how your student is progressing By Achievement Level Descriptions:



At/Near the Standard

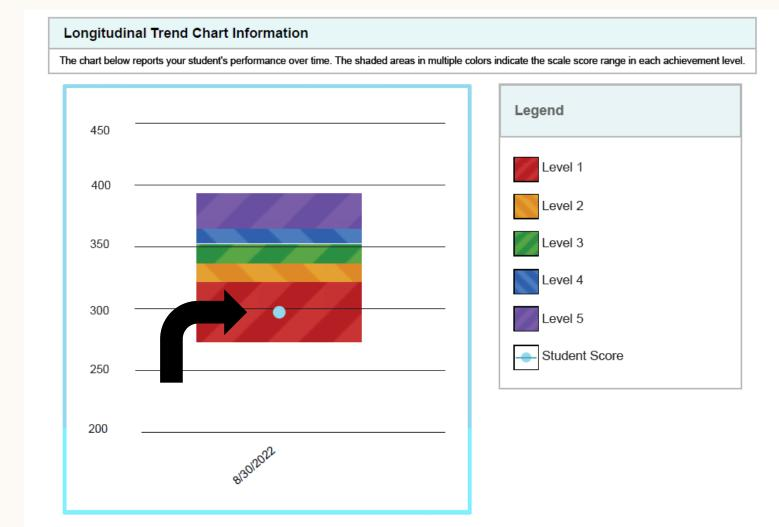


How Did Your Student Perform on Different Areas of the Test?

		Above the Standard 🛛 📈 At/Near the Standard 🛛 😒 Above the Standard
Category	Achievement Level	Achievement Level Description
Algebraic Reasoning		The student performance is at/near the standard.
Geometric Reasoning	A	The student performance is below the standard.
Linear Relationships, Data Analysis and Functions	A	The student performance is below the standard.
Number Sense and Operations and Probability	A	The student performance is below the standard.

YOUR STUDENTS PROGRESS

- This page will allow you to chart your student's progress through the year.
- As of now you will see the blue dot indicating the baseline data from PM1.
- Levels and scale score correspond with the data on the first page
- After PM2 you will be able to track your student's progress on this page



PERFORMANCE BY QUESTION

How Did Your Student Perform on Each Test Question?


Algebraic Reasoning					
Question #	Benchmark	Points Earned/Points Possible			
10	Given an equation in the form of x ² =p and x ³ =q, where p is a whole number and q is an integer, determine the real solutions.	0/1			
14	Given a mathematical or real-world context, solve systems of two linear equations by graphing.	1/1			
16	Rewrite the sum of two algebraic expressions having a common monomial factor as a common factor multiplied by the sum of two algebraic expressions.	0/1			
21	Solve multi-step linear equations in one variable, with rational number coefficients. Include equations with variables on both sides.	0/1			
22	Given a system of two linear equations represented graphically on the same coordinate plane, determine whether there is one solution, no solution or infinitely many solutions.	0/1			
27	Apply the Laws of Exponents to generate equivalent algebraic expressions, limited to integer exponents and monomial bases.	0/1			
30	Given a mathematical or real-world context, solve systems of two linear equations by graphing.	0/1			
34	Given an equation in the form of x ² =p and x ³ =q, where p is a whole number and q is an integer, determine the real solutions.	1/1			

	Geometric Reasoning				
Question #	Benchmark	Points Earned/Points Possible			
11	Solve mathematical and real-world problems involving proportional relationships between similar triangles.	0/1			
15	Solve mathematical problems involving the relationships between supplementary, complementary, vertical or adjacent angles.	0/1			
17	Solve problems involving the relationships of interior and exterior angles of a triangle.	0/1			
20	Given a preimage and image generated by a single transformation, identify the transformation that describes the relationship.	0/1			
24	Apply the Pythagorean Theorem to solve mathematical and real-world problems involving unknown side lengths in right triangles.	0/1			
26	Describe and apply the effect of a single transformation on two-dimensional figures using coordinates and the coordinate plane.	0/1			
29	Use the Triangle Inequality Theorem to determine if a triangle can be formed from a given set of sides. Use the converse of the Pythagorean Theorem to determine if a right triangle can be formed from a given set of sides.	0/1			
33	Given a preimage and image generated by a single dilation, identify the scale factor that describes the relationship.	0/1			

The remainder of the report will break down how your student performed by benchmark

Note: Students can receive a different number of questions per benchmark

Your student can complete target lessons on these benchmarks in IXL and NoRedInk



RESOURCES

Padlet for resources https://padlet.com/zimetj/PPMSFAST





NoRedInk



SUMMARY



FAST is testing a FULL YEAR of content



Data will be updated after each cycle, available on FOCUS



THANK YOU